Small Town, Big Community



Inside This Issue

Sergeant Stevenson Retires	1
Mike Sheehan Memorial Chess Tournament	2
ODOT Know before you go information	3/4
Tips to Prevent or Thaw Frozen Pipes	5
Information from Scappoose School Board	6
Information from Scappoose Public Library	6
Statement of Non- Lead Initial Service Line Inventory	7
Small Business Spotlight	8
Highlights from Whoville	9
Scappoose Historical	10

To report a streetlight issue please contact **Scappoose City Hall** at 503-543-7146 Thank you!

Society History Connection Series

information City Meeting Calendar 10

CITY OF SCAPPOOSE 33568 E. COLUMBIA AVE. SCAPPOOSE, OR 97056 503-543-7146 WWW.SCAPPOOSE.GOV



SERGEANT JUSTIN STEVENSON

"Thank you Sergeant Justin Stevenson for your 29 years of dedicated service in Law Enforcement including your outstanding service to the citizens of Scappoose, Oregon since 2019. It was an honor working with you and you wore your badge well!"

Plaque presented by City of Scappoose Interim Police Chief Fluellen and Mayor Backus at the November 18, 2024 City Council meeting.



Scappoose City Council and staff would like to wish everyone a happy, healthy, and prosperous new year!

On Saturday, November 16, we wrapped up the Mike Sheehan Memorial Chess Tournament which was held at Scappoose High School. Twenty-five players were registered. There were three categories: advanced, intermediate and beginners. Plus, a "for fun only" Friends-and-Family division, which included City of Scappoose representatives Mayor Backus and Scappoose Police Officer Barnes. Including the parents, Friends and Family participants and sponsors, we had over fifty people involved. The unique awards, free T-shirts and pizza were all big hits.

The event started off with some comments from Mayor Backus, then a five-minute video about Scappoose and followed by information about Mike Sheehan who passed away in 2018. Mike was a highly regarded local economist, environmental attorney, mentor to many and an avid chess player whose services to the community are greatly missed. Four rounds of competition were played. The awards were presented by Maddie Sheehan, Mike's widow. The winners are listed below:

Advanced:

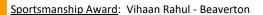
Lucas Maokhampio - Beaverton Arlo Martin – West Linn

Intermediate:

Olivia Maokhampio - Beaverton Rihaan Rahul - Beaverton

Beginners:

Aabha Khanolkar - Portland Corina Maokhampio - Beaverton





Chess 2 ... Scappoose Police Officer S. Barnes plays a tight match against Aditya Khanolkar from Portland in the Friends-and-Family Division.









Chess 1 ... Mike Sheehan's widow Maddie with the Maokhampio siblings, Olivia, Lucas and Corine, from Beaverton who were among the highest scoring participants in the tournament.



Congrats!

Chess 3 ... Mayor Backus plays an exhibition game against Portland's four-year-old Rihaan Rahul, the youngest player in the tournament. Despite his age, Rihaan was one of the top performers in his division and was voted to receive the Sportsmanship Award.

KNOW BEFORE YOU GO!

Before you go, visit www.TripCheck.com or call the numbers below for the latest in road conditions, weather forecast, chain requirements, and incident information.

5-1-1

(if available from your cell phone service provider) or 1-503-588-2941 1-800-977-6368

Trip Check

The Oregon Winter Driving Guide is a collaborative project of the Governor's Transportation Tourism Task Force.

Production assistance provided by:







Special thanks to:




And the following partners:

Convention & Visitors Bureaus Oregon Association of

Oregon Lodging Association Oregon State Police

AAA Oregon

https://www.oregon.gov/ODOT/Documents/winter-driving-guide.pdf ODOT Know before you go information can be found online at



737-3395 (9/09)

Stock no. 330419

3

TAKE YOUR TIME ..

- Check Oregon's road conditions and weather forecasts at www.TripCheck.com before you leave, or call 5-1-1 for valuable travel information, updated continuously.
- Choose main routes and be rested and alert.
- Make someone aware of your routes, and if plans change, let someone know. Check in when you've reached your destination.
- Remember, cell phone coverage is not available in many remote areas.
- Keep your gas tank at least half full.
- Clear any snow, ice or frost from windows, lights, hood, heater and air inlet vents (don't forget mirrors and wipers).
- Do not drive with heater in recirculation mode; it can increase humidity.
- Drive with your lights on and reduce your speed.



USE THESE TIPS TO PREVENT SLIPS

Adjust your driving for the conditions; if there is ice or snow on the road, you must take extra care.

- Don't use cruise control in wet, icy or snowy weather.
- Position your hands on the steering wheel at 9 o'clock and 3 o'clock, or lower.
- If you lose traction, gradually slow down don't slam on the brakes!
- Steering, braking and accelerating smoothly are key to maximum vehicle control on slippery surfaces. Steer just enough to follow the path you intend (most people steer too much or too fast).
- Be ready to handle potentially dangerous situations by thinking "15 seconds" ahead about your options, such as controlling your speed, changing lanes or communicating with others on the road.
- Use extra caution when driving on bridges or concrete highways: ice forms first on these surfaces.
- Avoid driving through snowdrifts; they may cause you to lose control of your vehicle.
- Slow down in advance of shaded areas (especially curves) where ice and snow are the last to melt.
- Chain up early.

TUNE UP Your vehicle

- Make sure your antifreeze is good to -25F; check and fill washer and other fluids and make sure hoses aren't loose or brittle.
- · Keep wipers clean and in good condition.
- Make sure your heater and defroster are working.
- Make certain your battery is fully charged (also check battery age and make sure cables are not loose or corroded).
- Ensure your tires are in good condition and properly inflated.
- Carry chains or use traction tires

WATCH OUT FOR PLOWS!

In Oregon's winters, you will encounter snowplows and sanding trucks.

 Following a plow or sander too closely can be

dangerous - give them (and yourself) room.

- Don't pass the plow or sander; be patient!
- Be aware that sometimes plows work side-byside to clear the road faster.



FOLLOW OREGON CHAIN LAWS

Oregon's chain laws apply to all roads and highways.

- Look for signs indicating when chains or traction tires are required. When required, pull over to the right of the highway as far as possible or pull into a "chain up" area.
- Chains include link and cable chains and other devices that attach to the vehicle, wheel, or outside of the tire that are designed to increase traction in ice or snow.
- A traction tire is a studded tire or a tire
 that meets the tire industry's definition as
 suitable for use, in severe snow conditions,
 marked with **.
- Studded tires can only be used between Nov. 1 and April 1.
- Under some conditions, four-wheel and all-wheel drive vehicles may be exempt from the requirement to use chains.
- Find out more about chain requirements at www.TripCheck.com.



TIPS TO PREVENT OR THAW



FROZEN PIPES:

offer these tips to help The CITY OF SCAPPOOSE repairs and water damage expensive plumbing pipes, which can result in Each winter, many water inconvenience of frozen customers experience the

minimize damages caused by frozen pipes. LOCATE THE SHUTOFF VALVE:



outside near the point where the water line enters your home/business. In some homes the turns off the flow of water. It is usually located bath, basement, or crawl space – this valve your home or business – either in the kitchen, you can take. If a pipe bursts somewhere in shutoff valve may be in the basement, garage, be the most important precaution that



or in the crawl space under emergency is to turn off option in the case of an shut-off valve. Another the home although older valve which will be located the water at the meter gatehomes might not have a

property line abutting the street curb in front of be at the homeowner's expense to repair. any damage to the valves in the meter box will your home/business. Use extreme caution, as usually in a ground level box near your meter. If you are on City Water, the meter is on your side of the water

your emergency water shut off situations. The CITY OF SCAPPOOSE will respond to

> air to enter. Report broken or missing covers to or out of place. Such conditions will allow cold box to ensure the cover is not broken, missing METER PROTECTION: Check the meter the City of Scappoose Public Works

HOT WATER HEATER

emergency and need to turn off the PRECAUTION: If you have an water supply to your home or building, be sure to turn off the electric breaker precaution applies only to hot water to your hot water heater. This

damage to your hot water unit. heaters that operate on electricity, to prevent

ELIMINATE DRAFTS: Keep basement, closed in the winter. Close crawl space garage doors and windows tightly

of the basement or crawl space. AND OPEN CABINET DOORS BELOW SINKS: If a vents & doors. Seal cracks in the walls

LEAVE A FAUCET RUNNING: allow warm air to reach the water pipes sink is located against an outside wall. open the vanity or cabinet doors to

tap in your home or business. water running continuously from at least one below freezing, leave a very thin stream of When temperatures are predicted to stay

OUTSIDE FAUCET PROTECTION:

to freeze easily. If you have a sprinkler system be the answer for outside wall outlets that tend hardware stores or contact your plumber for covers provide insulation; can be found at local Otherwise, freezing temperatures can cause the the hose allows water to drain from the pipe. follow the manufacturer's instructions for information on frost proof faucets, which may faucet or its pipe to burst. Inexpensive faucet Disconnect and drain outdoor hoses. Detaching

winter preparedness Have your plumber's phone

number handy just in case.

pipes or faucets in unheated space under the house or unheated garage or crawl areas. If you have pipes in an INSULATION: Insulate

building, wrap the water pipes before winter Hardware/building supply stores will have pipe insulation materials available.

tape or a light bulb to slowly warm it Never thaw a frozen pipe with an open flame. Instead, use a hair dryer, heat BE SAFE & USE A HAIRDRYER:

DRAIN PIPES BEFORE VACATIONS When leaving your home/business for

extended periods consider draining the lines or leaving the heat the heat on, set no lower than 55° F. Also beware of sagging

are licensed and bonded for your protection If you decide to hire a contractor, ensure they water lines which may not completely drain. USE A LICENSED CONTRACTOR:

Check licenses on-line; Additional info can be found on our website:

KEEP IMPORTANT #'S WITH YOU: tps://www.ci.scappoose.or.us/buil

as well as your emergency contacts, contractors have your insurance company's phone number lf broken pipes damage your home or business,

These suggestions are provided to you

THE CITY OF SCAPPOOSE (503) 543-7146

After hours call dispatch: (503) 397-1521 www.ci.scappoose.or.us

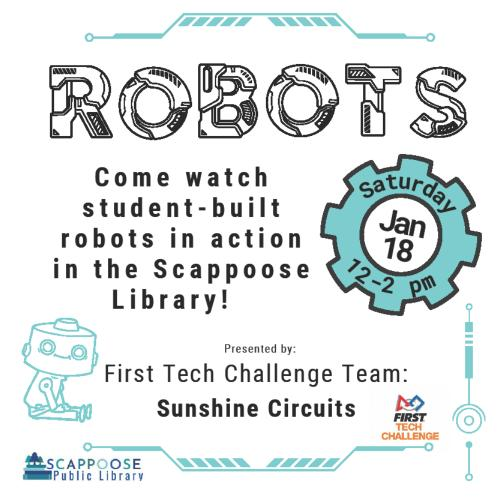
SCAPPOOSE

For additional winter storm preparedness visit; www.redcross.org/get-help

American Red Cross

Thappala 12/2000







STATEMENT OF NON-LEAD INITIAL SERVICE LINE INVENTORY

November 2024

The City of Scappoose has completed the initial lead service line inventory required by the State of Oregon for compliance with the United States Environmental Protection Agency's Lead and Copper Rule Revisions. The City of Scappoose Public Works Department is pleased to announce that no lead service lines were detected in our assessment of the Scappoose Water Distribution System.

In making this determination, City employees used various sources of information, including:

- o Construction permits and existing records that indicate which service materials were used
- Water system records, including distribution system maps, historical records for service connections and meter installation records
- Inspection and records of the distribution system conducted during routine repair and maintenance
- County parcel year-built data which indicates non-lead lines on properties built after January 1,
 1986
- o Inspections specific to the inventory of the lead and copper survey

In addition to the sources above, the City of Scappoose Public Works department conducted inspections of hundreds of customer service connections and verified that they contained no lead at the inspection points. Therefore, no replacement water connections are required.

The City of Scappoose will continue to document service line material information obtained during normal business operations and will update the initial inventory as necessary. Please call the Public Works Department at (503) 543-8404 with any questions.

Thank you,

Doug Nassimbene

Utility Supervisor

City of Scappoose | 33568 E. Columbia Ave. | Scappoose, OR 97056 | 503-543-7146 | Fax 503-543-7182

<u>Small Business Spotlight</u>



Columbia River Jewelers
33611 E Columbia Ave., Unit A
Scappoose, OR 97056
www.ColumbiaRiverJewelers.com
(503) 987-0308
ColumbiaRiverJewelers@gmail.com

Hours: Wednesday-Friday 11 am - 5 pm, Saturday 11 am - 3 pm





New location, same great quality! Columbia River Jewelers has been in business for the last 6 years offering local goldsmith, repair, restyle, retail, and custom jewelry services right here in Scappoose. Have stones from a loved one that you'd like to mount into a ring? Columbia River Jewelers can create the perfect piece for you. Want a fine jewelry necklace that has a classic or modern look and feel to it?

They'll have something for you in their store. Interested in purchasing or having your rare gemstone cut by a professional? Yeah, they do that too.

Columbia River Jewelers is owned by Erika Czerniejewski, a longtime Oregonian who was inspired

to pursue jewelry craftsmanship by her travels in Japan, Turkey, China, Isreal, Mexico, and England. After years working as a wax carver and stone setter, she decided to open her own design and repair shop. In her years as a small business owner, Erika has loved helping clients connect with her pieces and help them express themselves through her jewelry. So stop by if you have any jewelry product, service, or repair needs or if you just want to check out some of her cool pieces!



Anyone who brings in or mentions the Small Business Spotlight edition at Columbia River Jewelers will receive a 10% discount on any repair job!

Highlights from Whoville











On January 29, 2025, at 7:00pm the Historical Society will present another talk in our series of "History Connections".

Our topic will be the Watts & Price store. This event will be held at the St. Wenceslaus Catholic Church, located at 51555 Old Portland Road, Scappoose.

The Watts & Price Store was a fixture in Scappoose for many decades in the late 19th and early 20th centuries. Not only did it provide all manner of goods needed for home and farm, but it was also the center of community activity. This presentation will share the story of the store and owners,

Mr. Watts and Mr. Price.



City Meetings Calendar

- City Council work session ~ January 6 & 21, at 6:00pm
- City Council Meetings ~ January 6 & 21, at 7:00pm
- Planning Commission Meetings ~ No meetings scheduled
- Economic Development Committee ~ January 16, at Noon
- Parks & Recreation Committee meeting ~ January 16, 6:00pm

Verify meetings, get virtual meeting details, and get more meeting information on our website: https://www.scappoose.gov or call City Hall at 503-543-7146.

